

ITA32-GM-10C-EL | DATASHEET

Area scan camera 3.2MP, Sony IMX265, CMOS Global shutter, 1/1.8", Mono, 1 GigE, POE, C mount, with integrated liquid lens controller



MADE IN ITALY Cameras designed and manufactured in Italy by Opto Engineering.

EASY INSTALLATION Built-in liquid lens control: no external driver needed.

TOP QUALITY SERVICE 5 years warranty.

HIGH ROBUSTNESS

Aluminum body & steel lens mount, shock & vibration certified, wide temperature range.

MAXIMUM CONNECTIVITY Isolated PoE supply, broad range of I/Os, serial communication.

HIGH PROCESSING CAPABILITY Large on-board image buffer, large FPGA.

EXCELLENT QUALITY/PRICE RATIO

The ITALA-G.EL series is a series of GigE Vision industrial cameras with integrated liquid lens control designed and built in Italy by Opto Engineering®.



KEY FEATURES

1 GigE	12-24 4 Volt		12-BIT			1 2 +		**
1 GIGE	12-24 VOLT	POWER OVER ETHERNET	12-BIT DEPTH	BURST	FAST TRIGGER MODE	DUAL EXPOSURE	SEQUENCER	PRECISION TIME PROTOCOL
Ō					↓ ≤ K	nnn nnn	API C	API C++
SCHEDULED ACTION COMMAND	REGION OF INTEREST	BINNING AND DECIMATION	CHUNK DATA	LIQUID LENS CONTROLLER I	OPTO SOLATED I/O	ENCODER	API C	API C++
API C#								
API C#	WINDOWS	LINUX						

All product specifications and data are subject to change without notice to improve reliability, functionality, design or other. Photos and pictures are for illustration purposes only. Data are reported by design, actual lens performance may vary due to manufacturing tolerances.

ITA32-GM-10C-EL | DATASHEET



SPECIFICATIONS

Sensor Specification

Megapixel		3.2		
Resolution		2064 x 1544		
Sensor format		1/1.8"		
Sensor diagonal	(mm)	8.8		
Pixel size	(µm)	3.45		
Sensor model		IMX265		
Sensor type		CMOS		
Shutter		Global		
Chroma		Mono		

Connectivity RJ45 Data connector Data interface 1 GigE I/O connector 12-pin Hirose 2x opto-isolated input I/O interface 1x opto-isolated output Serial interface no Liquid lens controller yes (EL-3-10, EL-16-40) Enconder interface yes, incremental Power supply (V) 12-24, PoE (IEEE 802.3af class 2) Max power consumption² (W) 5.3

Filter		AR glass		
Frame rate ¹	(fps)	36.9		
Frame rate burst	(fps)	50.1		
Exposure time		1.51 µs - 10 s		
ADC resolution	(bit)	10/12		
Dynamic range	(dB)	62.3		
Gain range	(dB)	0-48		
SNR	(dB)	35.0523879888074		
Image buffer	(MB)	384		
Image processing		Binning, decimation, ROI, gamma, black level, LUT, defective pixel correction		
Pixel formats		Mono 8/ 10p/ 10Packed/ 12p/12Packed		
Chunk data		yes		
User sets		3		
Timers/Counters		2/4		
Synchronization		Free run, software trigger, hardware trigger, PTP (IEEE 1588)		

Compliance

Standards		GigE Vision 2.2, GenlCam, GenTL		
Client software		ITALA View or other GigE Vision 2.x software		
Operating systems		64-bit Windows 10/11		
		Ubuntu 18.04/20.04/22.04		
Shock and vibration		EN 60068-2-27		
		EN 60068-2-6		
		EN 60068-2-64		
Warranty	(years)	5		

Mechanical Specifications

Mount		С		
Dimensions	(mm)	40.5 x 40.5 x 51.2		
Clamping system		16x M3 threaded holes (on all sides)		
Mass	(g)	142		

Environment

Camera Specification

Environment		
Operating temperature ³	(°C)	-25 - +65
Storage temperature ⁴	(°C)	-10 - +60
Operating relative humidity	(%)	20-80, non condensing
IP rating		IP30

¹ Color-model's fps are calculated using BayerRG8 pixel format

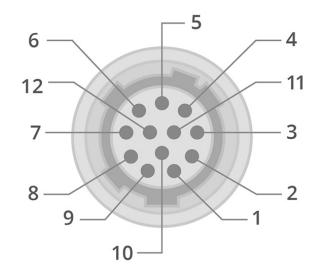
² Measured with 24V power supply and liquid lens connected to the camera

³ Case temperature, measured on the front part of the camera body ⁴ Ambient temperature

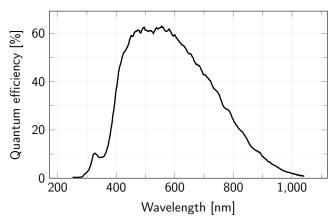
All product specifications and data are subject to change without notice to improve reliability, functionality, design or other. Photos and pictures are for illustration purposes only. Data are reported by design, actual lens performance may vary due to manufacturing tolerances.



HIROSE PINOUT



SENSOR QUANTUM EFFICIENCY



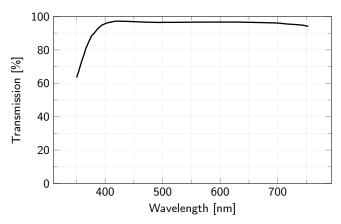
RECOMMENDED ACCESSORIES

Opto-Engineering® suggests the following accessories to power the camera:

- **CBETH003**, Ethernet cable, CAT6, industrial level, high flexible cable with screw, 5 m
- **CBGPEL12P6P-03M**, I/O cable, side 1 HIROSE 12 pin, side 2 HIROSE 6 pin, 0.3 m
- **CBGPIO12PY6P-3M**, I/O cable, side 1 HIROSE 12 pin, side 2 HIROSE 6 pin, side 3 cable end, 3m+0.3m
- **RT-POE15M-1AFE-R**, 15.4W Single Port Power-over-Ethernet IEEE802.3af Power Injector

Pin	Signal
1	GND
2	+VIN
3	Lens -
4	Opto IN 0
5	Lens +
6	Opto OUT 0
7	Opto REF GND
8	Lens SCL
9	Lens SDA
10	Opto REF V+
11	Opto IN 1
12	Lens +3.3V

FILTERS TRANSMISSION



COMPATIBLE PRODUCTS

Full list of compatible products available here.



A wide selection of innovative machine vision components.

All product specifications and data are subject to change without notice to improve reliability, functionality, design or other. Photos and pictures are for illustration purposes only. Data are reported by design, actual lens performance may vary due to manufacturing tolerances.